

## SCM5600D PCBA CLEANING MACHINE





SCM5600D PCBA cleaning machine is an energy-saving environmental protection, batch cleaning, integrated highend cleaning machine. It can automatically complete cleaning, rinsing, drying process by just push the start key.

Mainly used for aviation, aerospace, medical, new energy, automotive electronics and other products. This machine can effectively clean residual rosin flux, water-soluble flux, Noclean flux / solder paste ball and other organic and inorganic pollution materials on SMT / THT PCBA.

#### Application area



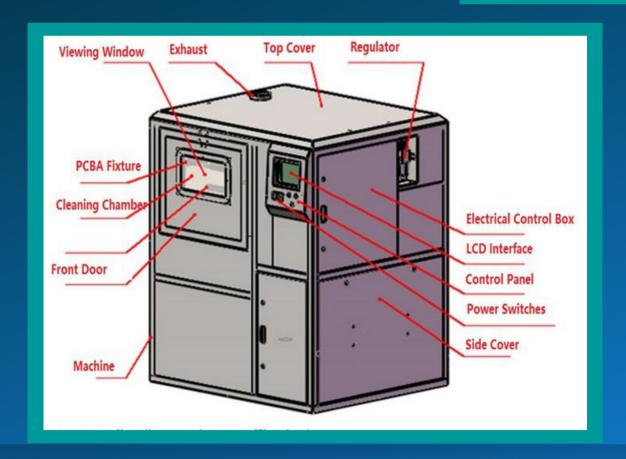








#### SCM5600D DESCRIPTION



#### Induction

PCBA Cleaner targets small-medium quantity PCBA offline cleaning.

Machine Size 1400mm\* 1350mm\*1830mm. Electrical powered, equipped with high-pressure pump Blower, and heater.

Provides cleaning rinsing and drying functions. 2 Chemical tanks with heater functions and filters system for recycling chemicals.

Built with SUS 304 stainless steel functions, strong and rigid structure, PLC touch screen interface control with easy buttons operation.

No complex parameters and functions. All settings can be adjusted to products Characteristic and equipment

#### www.smthelp.com



#### SCM5600D SAMPLE

One key operation; wash+rinse process is complete automatically. sealed rotatory mechanism, powerful cleaning result;

Double side stencil clean cleaning existential tension normal note you affected.


# Before Cleaning







After Cleaning














Big cleaning room



Dual layers leaning basket

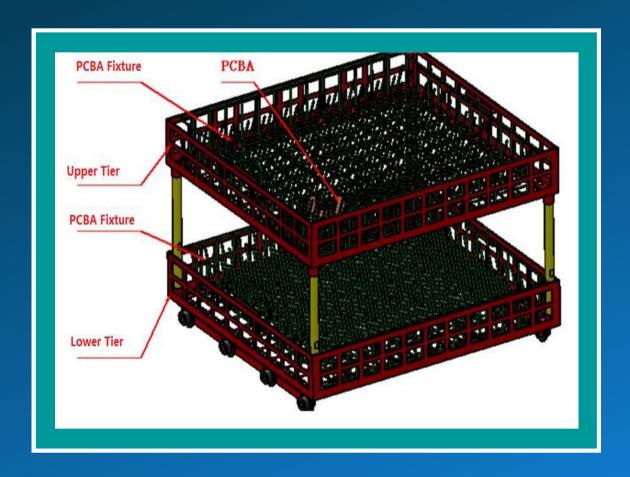


Visible window






#### BASKET DETAILS

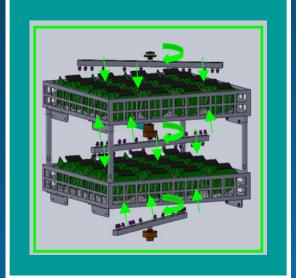



SUS 304 Stainless Steel Structure including Fixtures PCBA Fixture Overall Dimension 610mm\*560\*480mm. Biggest PCBA Dimension 560mm\*550mm\*130mm Smallest PCBA 80mm\*50mm, up to 200pcs



#### (1) Cleaning Process






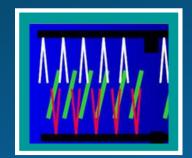


Chemical detergent clean ---- DI water Rinse ---- Hot air Drying Upper/middle/lower 360° rotation spray, 2 layer cleaning basket




## (2) Cleaning Method








## (3) Cleaning Results



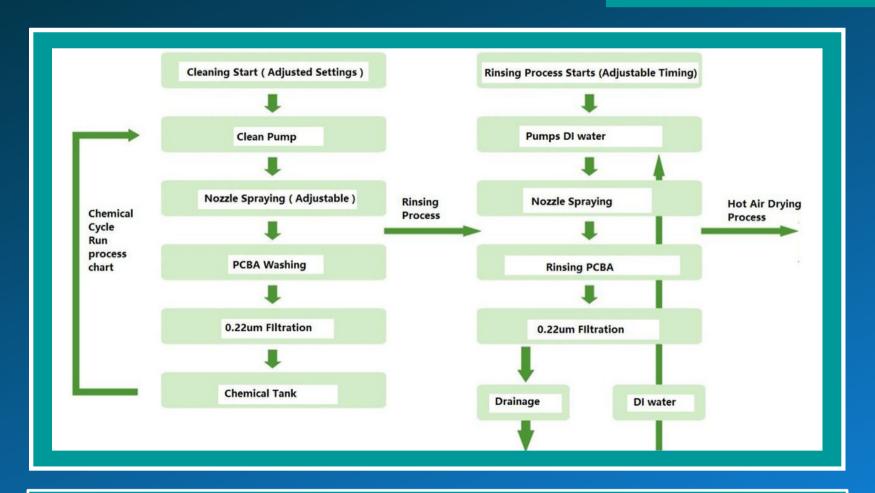
Flux Residue



www.smthelp.com



#### SCM5600D FLOW CHART



In general, the cleaning process parameters are: cleaning time (10-20) min, rinse time (1-2) min, rinse times (3-5) times, drying time (20-30) min, cleaning temperature (40 -60) °C, rinse temperature (room temperature), drying temperature (70-95) °C, so the general completion of a cleaning process time (40-60) min, under special circumstances according to the actual situation





### SCM5600D SPECIFICATION

| Item                               | Spec                                 |
|------------------------------------|--------------------------------------|
| Cleaning basket size:              | 610mm(L)*560mm(W)*100mm(H)x 2 layers |
| Concentration liquid tank capacity | 30L                                  |
| Dilution tank capacity             | 60L                                  |
| Spray tank capacity                | 18L                                  |
| Temporary tank heater              | 6KW                                  |
| Cleaning time                      | 0~99min(adjustable)                  |
| liquid temp                        | Room temp -75 degrees / (adjustable) |
| Rinse time                         | 1-99 times / 1~2min each time        |
| Rinse water temp                   | Room temp -75 degrees / (adjustable) |
| Drying time                        | 0 to 99 minutes / (adjustable)       |
| Resistivity meter monitoring range | 0~18ΜΩ                               |
| liquid tank heater                 | 9KW                                  |



## Professional Cleaning Equipment's Supplier for SMT & PCB

### SCM5600D SPECIFICATION

| Item                          | Spec   |
|-------------------------------|--|
| Drying Temperature:           | Room Temp99°C / (Adjustable)   |
| Drying Heater/KW:             | 6KW  |
| Spray Pressure:               | 30PSI - 80PSI/(Adjustable)   |
| Chemical liquid level filter: | 0.22μm (filter microparticles: solder paste, rosin, flux and contaminants) |
| DI water Filter:              | 0.22μm (filter microparticles: solder paste, rosin, flux and contaminants) |
| water inlet:                  | 1 inch fast junction interface   |
| Water outlet:                 | 1 inch fast junction interface   |
| Chemical Inlet:               | 1 inch fast junction interface   |
| Real - time pressure gauge:   | 3PCS (nozzle / DI water / waste liquid)                                    |
| pump:                         | 5.5KW  |
| Outlet size:                  | Φ100W)×30mm(H)   |
| Power source:                 | AC380V 50HZ 65A/0.45MPa~0.7MPa   |
| Weight:                       | 600Kg  |
| Machine Dimension:            | 1300mm(L)×1200mm(W)× 1850mm(H)   |



## Other cleaning Machine





Mobilephone camera module cleaning machine

IC Tray auto cleaning machine





### PCB Bare Board Cleaner



Adhesive rolling cleaner



Brush+vacuum cleaner



PCB surface Cleaner Composite type

www.smthelp.com



## cleaning machine



SCM800 Electric stencil cleaning machine



S-1688
Pneumatic stencil cleaning machine



SCM5200 Wave oven fixture cleaning machine



SCM55600D Offline PCBA cleaning machine



SCM6200 Nozzle cleaning machine



SCM220 Oline PCBA cleaning machine



SCM24 Squeegee cleaning machine

Mis-print PCB cleaning machine, Squeegee cleaning machine, reflow over cleaning machine...



### cleaning machine

## Screen printing cleaning machine---PCB, LCD, TP, printing









## Best After-sales Service

- Worldwide Support
- Free Installation/ Training
- 1-day lead-time (spare parts)
- 1 Month customize a solution





# Welcome inquiry

- 1, Please visit: >>> www.smthelp.com
- 2, Find us more: \ https://www.facebook.com/autoinsertion
- 3, Know more about our team: >>> https://cn.linkedin.com/in/smtsupplier
- 4, Welcome to our factory in Shenzhen China
- 5, Google: >>> Auto+Insertion
- 6, See machine working video: >>> youtube Auto Insertion
- 7, Looking forward to your email: Ronin@smthelp.com